


Pre-Junior Certificate Examination, 2016

Materials Technology (Wood) Higher Level Section A (40 marks)

Time: 2 hours



Instructions

- (a) Answer any sixteen questions.
- (b) All questions carry equal marks.
- (c) Answer the questions in the spaces provided.
- (d) This booklet **must** be handed up at the end of the examination.
- *(e)* Write your name, your school's name and your teacher's name in the boxes provided and on all other pages used.

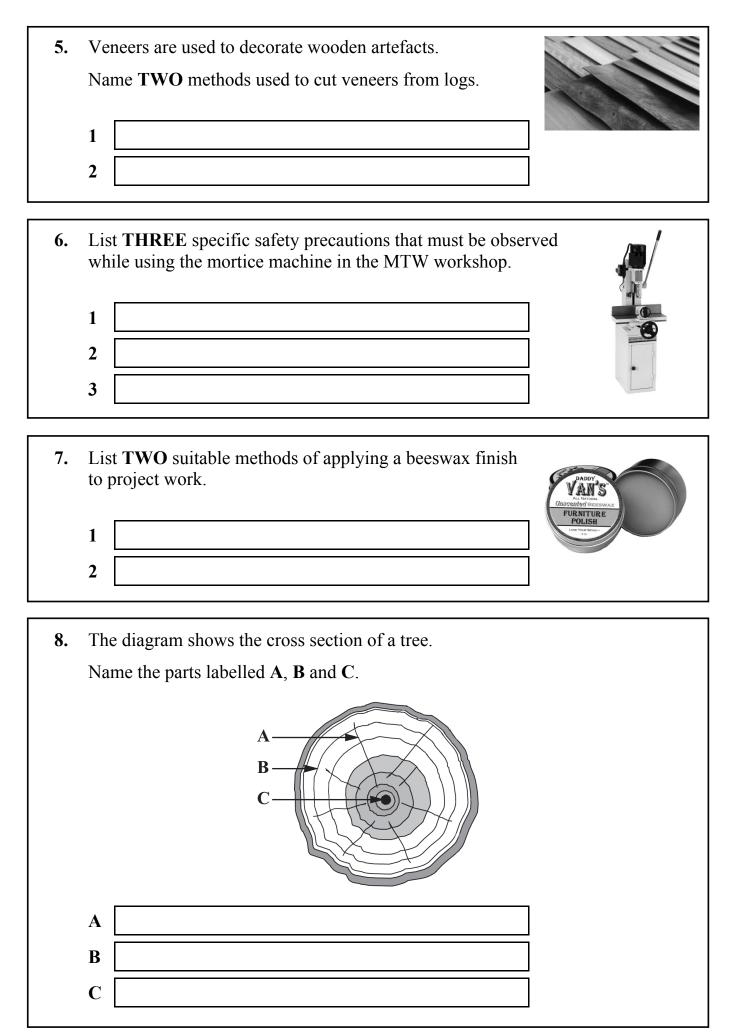
	mp
Section A	
1	
2	
3	
4	
5(a) or 5(b)	
Total	

School Stamp

SECTION A - 40 MARKS

Answer any 16 questions from this Section. All questions carry equal marks.

1. (i) Name the power tool shown. NAME (ii) Give ONE specific use for this tool. USE
 Name THREE categories of wood preservatives suitable to prolong the life of timber products that will be used outdoors. 1 2 3
 3. Wood knots are natural defects that occur in wood. Name THREE other naturally occurring defects. 1 2 3
4. (i) Name the woodworking tool shown. NAME (ii) Give an appropriate use for this tool. USE



The diagrams show the seeds of three common Irish trees. 9. In the spaces provided below, name each tree. **10.** MDF is a manufactured board used extensively in the construction industry. What do the letters MDF stand for? Μ D F 11. Thermoplastics can be remoulded many times. (i) Name **TWO** thermoplastics. 1 2 (ii) What is the name given to plastics that can be moulded only once? NAME 12. Several species of fungi attack wood and cause it to decay. (i) Name **ONE** species of fungus. NAME (ii) List **TWO** conditions necessary for a fungus to develop. 1

2

13. The letters FSP are associated with drying of timber	r.
What do the letters FSP stand for?	
S P	
 The diagram shows a children's swing set. When in use, forces are exerted on the supporting legs and swing ropes. 	

In the spaces provided name these forces

LEGS ROPES

15. The diagram shows a Biscuit Joint. Name THREE suitable adhesives that can be used to bond the pieces together securely.
1
2
3

16. The fitting shown is to be used on an external door	3
(i) Name the fitting.	2
NAME	
(ii) Name TWO suitable metals to manufacture this fittir	ng from.
1	
2	

17. Thinning is an important stage in the management of a forestry.
(i) Briefly explain the purpose of thinning.
PURPOSE
(ii) Give ONE suitable use for the thinnings.
USE

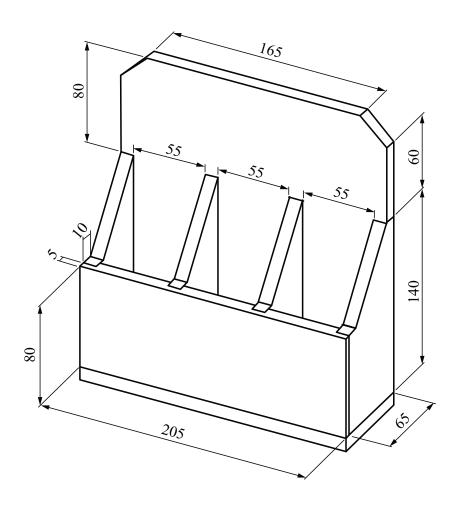
18. Cutting machines are capable of producing fast, accurate components for project work. This can be referred to as a CAM process.
What do the letters CAM stand for?
C
A
M

19. (i) Name th	e woodworking tool shown.	
NAME		
(ii) State the PROCESS	process associated with its use.	

20. The dimensioned drawing below shows a kitchen utensil holder made from red deal.

All material is 10mm thick.

Complete the given cutting list.



Description	Quantity	Length	Width	Thickness
Front	1		80	10
Back	1	205		10
Base	1	205		10
Dividers		140		10

This booklet must be handed up at the end of the examination.

Blank Page

